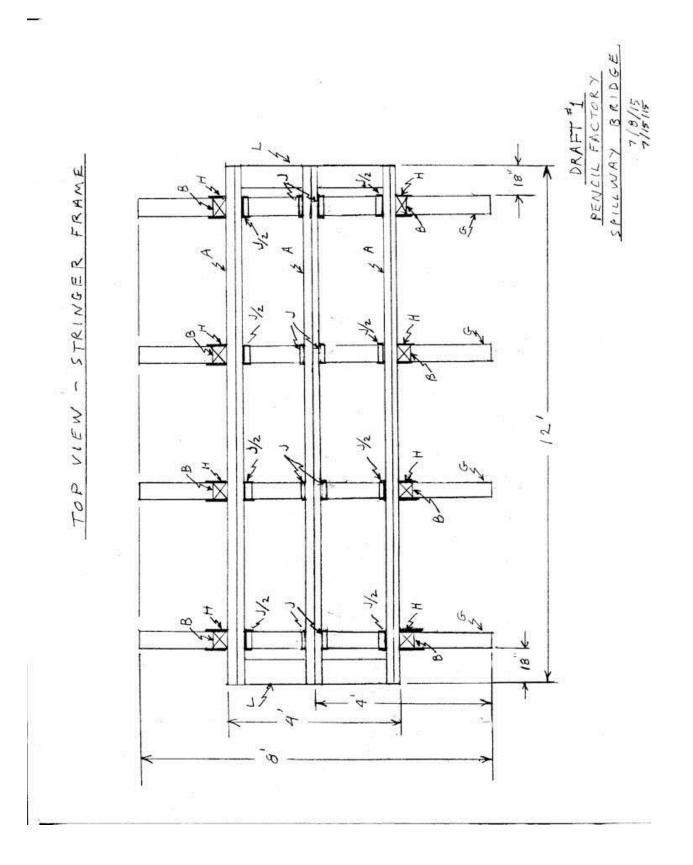
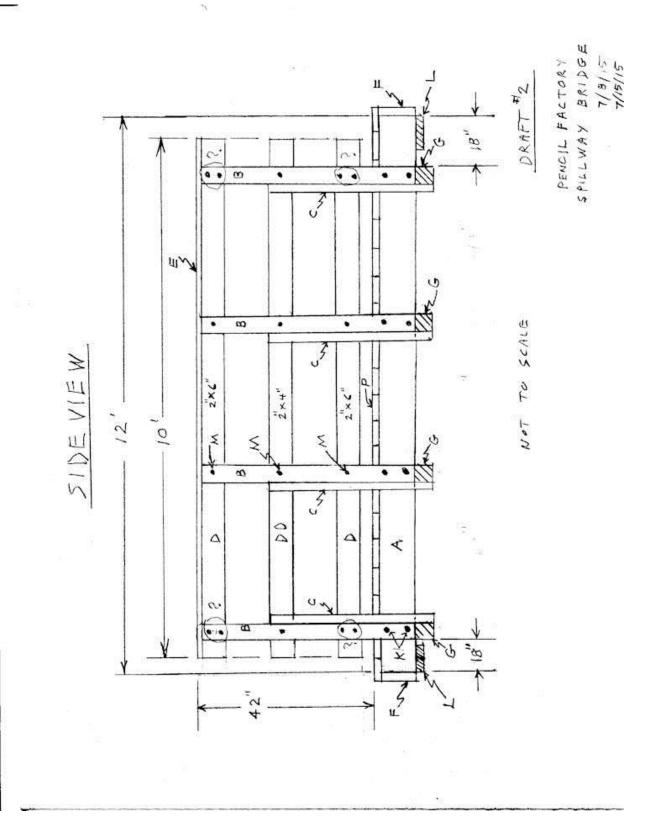
Pencil Factory Dam Spillway Bridge

Acton Land Stewardship Committee Robert F. Guba

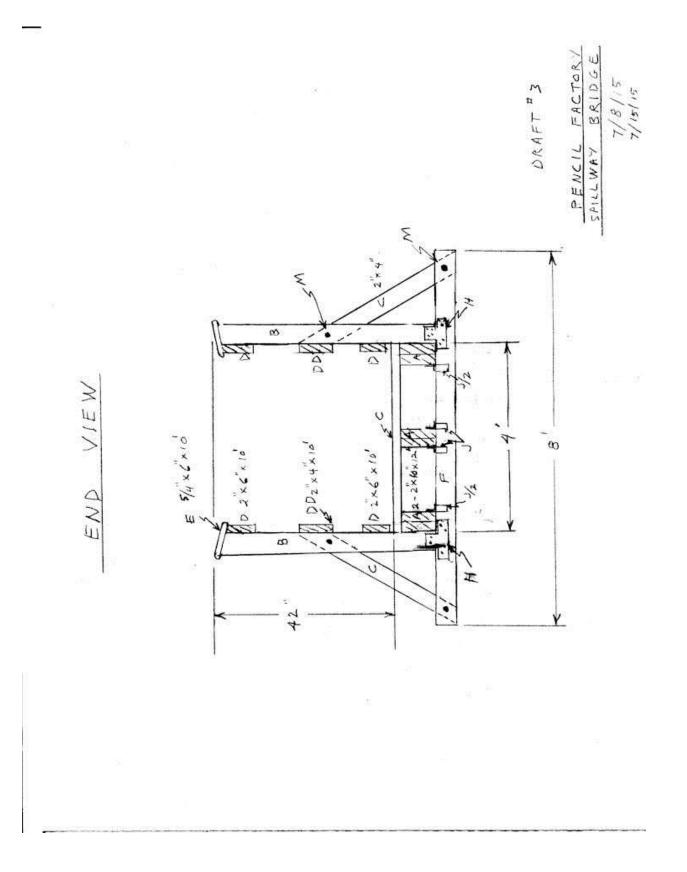


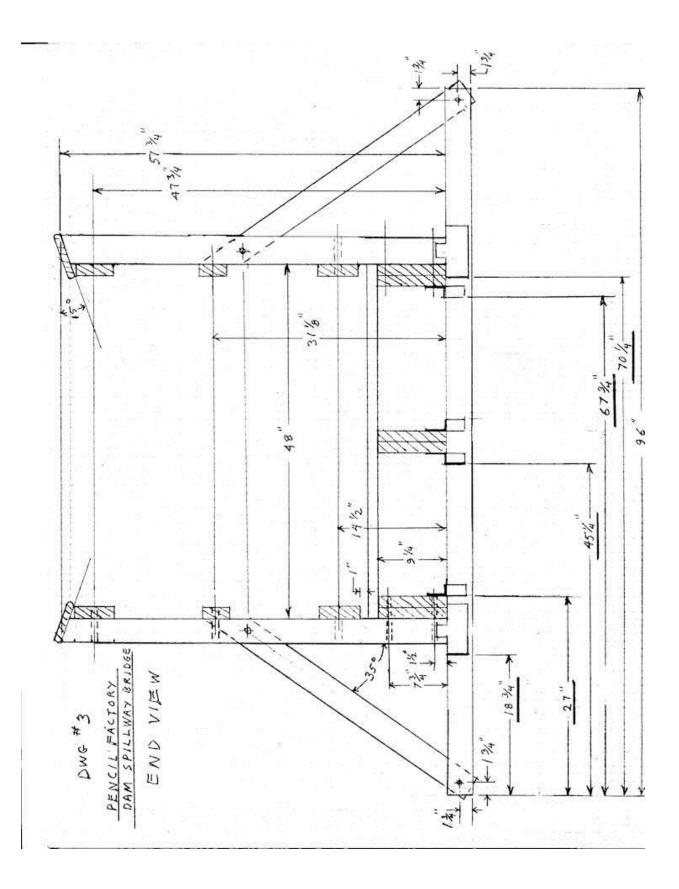


Rev. 4 January 19, 2016

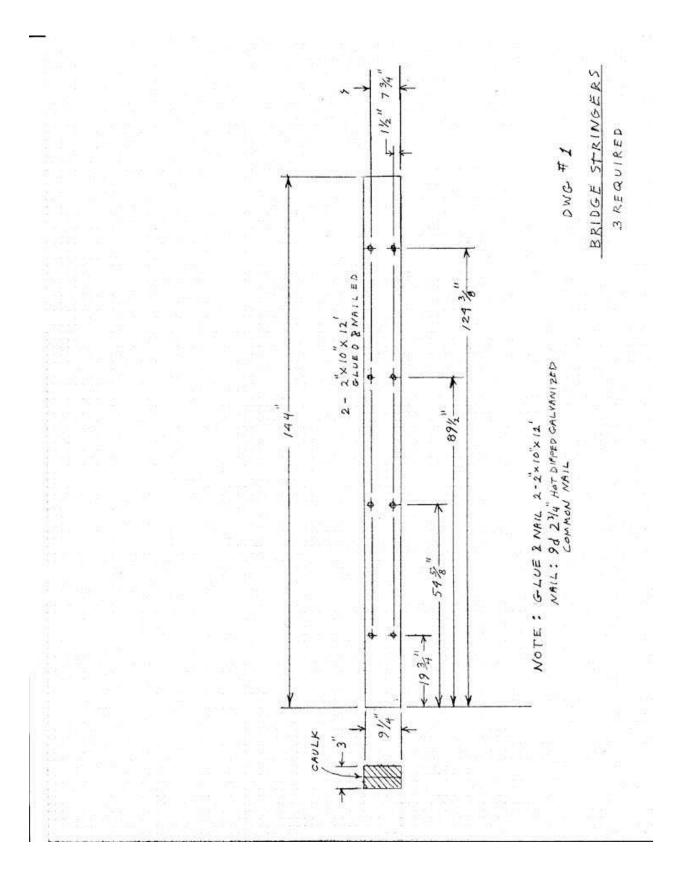


Rev. 4 January 19, 2016

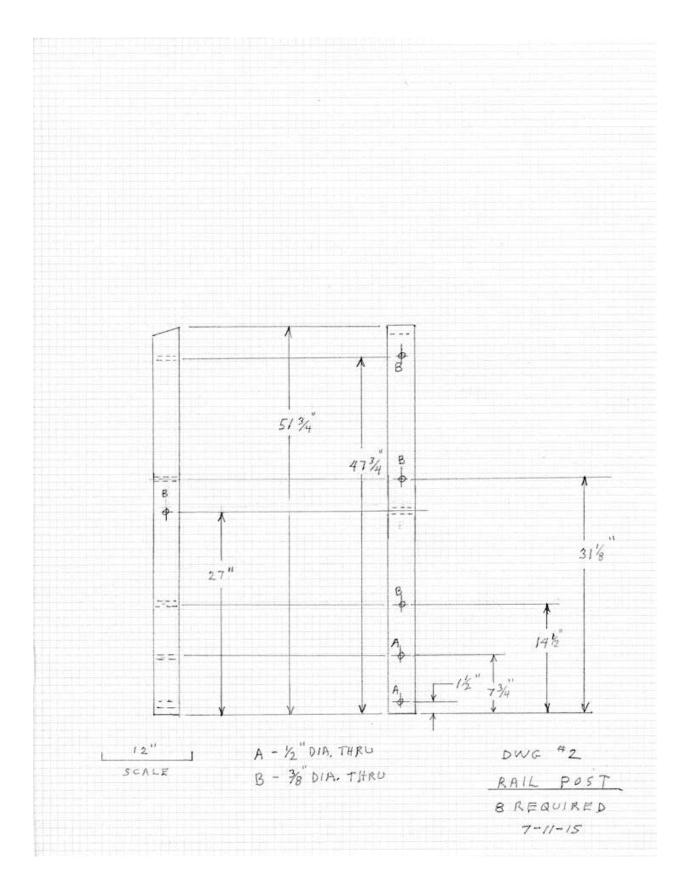




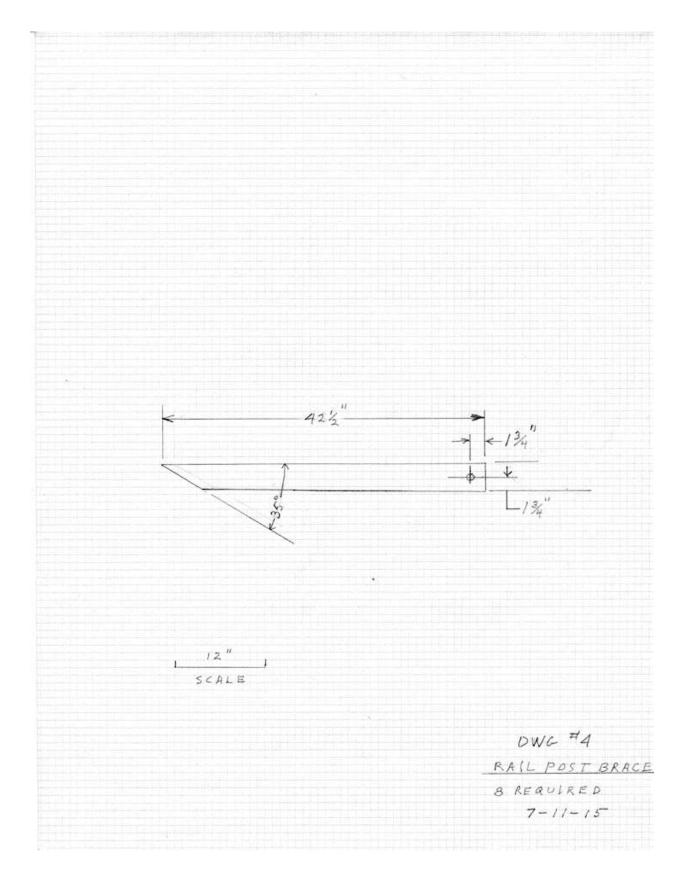
Rev. 4 January 19, 2016



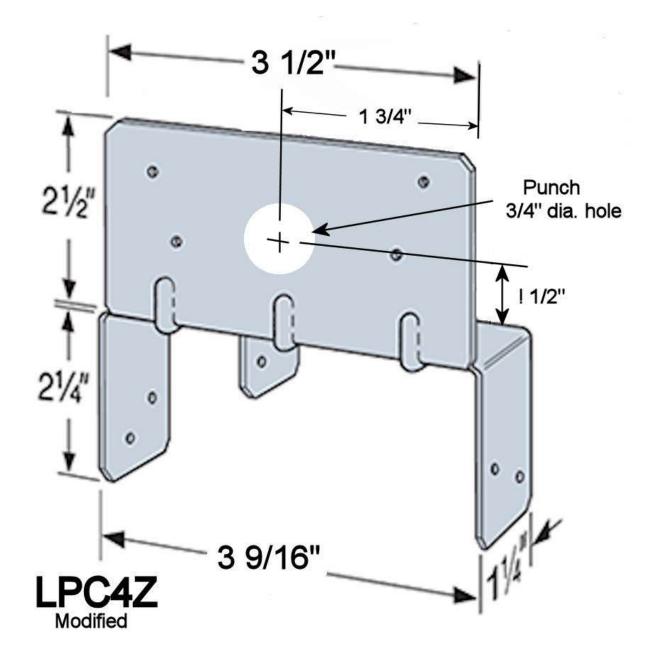
Rev. 4 January 19, 2016



Rev. 4 January 19, 2016



Rev. 4 January 19, 2016



Eight required

Materials List

Drawing ID

А	Stringers	6 - 2" x 10" x 12'	Pressure Treated
В	Rail Posts	4 - 4" x 4" x 10'	Pressure Treated
G	Rail Post Cross-Ties	4 - 4" x 4" x 8'	Pressure Treated
С	Rail Buttresses	4 - 2" x 4" x 8'	Pressure Treated
D	Side Rails	4 - 2" x 6" x 10'	Pressure Treated
DD	Side Rails	2 - 2" x 4" x 10'	Pressure Treated
Е	Top Rails	2 - 5/4" x 6" x 10'	Mahogany
F	End Board	1 - 2" x 10" x 10'	Pressure Treated
L	Abutment Board	1 - 2"x 6" x 10'	Pressure Treated
Ρ	Planks	8 - 2" x 6" x 12'	Pressure treated
Н	8 - Simpson Strong-Tie Post Cap PC4Z		Hot dipped galvanized
J	16 - Simpson Strong-Tie Post Cap Adj. LPC4Z		Hot dipped galvanized
	3 - Pack (100) Simpson Strong-Drive SD Connector Screw #9 x 1 1/2"		

- K 16 1/2"-13 x 8" galvanized carriage bolts
 - 16 1/2" galvanized flat washers
 - 16 1/2"-13 galvanized hex nuts
- M 48 3/8"-16 x 6" galvanized carriage bolts
 - 50 3/8" galvanized flat washers
 - 50 3/8"-16 galvanized hex nuts
 - 1 5 lb. box 3" x #9 exterior screws T-25 star drive, type 17 point
 - 3 tubes of PL waterproof exterior polyurethane construction adhesive
 - 2 Hex drivers for Simpson SD connector screw #9 x 1 $\frac{1}{2}$ "